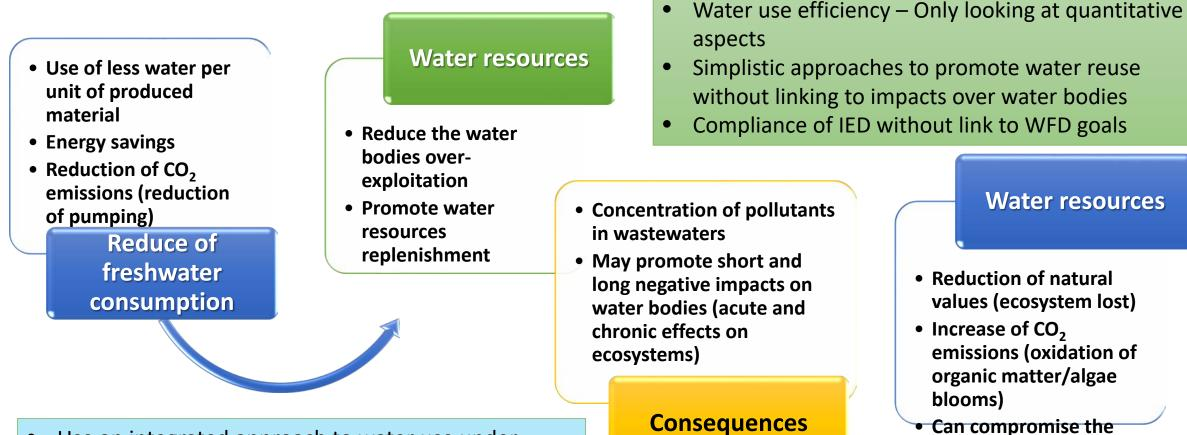


European Union Network for the Implementation and Enforcement of Environmental Law

The WiNE project and the index of circularity

Genève Farabegoli

BACKGROUND INFORMATION FROM IWA 2017-2019



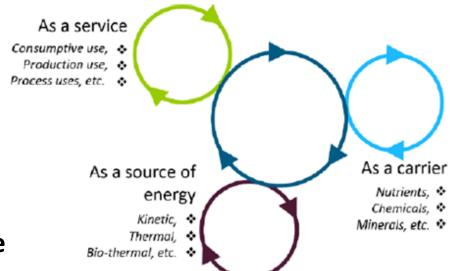
water status

- Use an integrated approach to water use under industrial and urban cycle, at local and catchment scale
- Needs to understand the principles of circular economy in the water use cycle

WATER CIRCULARITY

Classic approach:

- Water use efficiency, namely the quantitative aspects through the reduction of consumptions and losses
- Rain waters recovery
- Water reuse.
- Use of sludge from wastewater treatment plants and manure as a source of organic matter and nutrients and for energy production



To achieve a real transition, the above factors cannot be seen as individual indicators but instead they should be linked with the several possible processes

Important trade-offs and synergies between societal decisions on health and environment and technological developments may be overlooked due to their usual separate treatment (Hauschild *et al.,* 2022)

Hauschild, M. Z., McKone, T. E., Arnbjerg-Nielsen, K., Hald, T., Nielsen, B. F., Mabit, S. E., & Fantke, P. (2022). Risk and sustainability: tradeoffs and synergies for robust decision making. Environmental Sciences Europe, 34(1), 11. doi:10.1186/s12302-021-00587-8

HOW TO DEVELOP THE INDEX?

SMART criteria: Easily accessible and measurable factors (key factors) that take into account the relationships between the water use patterns, the processes and the environmental systems were considered as inputs

ΝЛ	SPECIFIC	The index accurately describes what is intended to be measured and does not include multiple measurements
	MEASURABLE	Regardless of who uses the index, consistent results can be obtained and tracked under the same conditions
A	ACHIEVABLE	Collecting data for the index is simple, straightforward, and cost- effective
D	RELEVANT	The index is closely connected with each respective input, output or outcome
K	TIME-BOUND	The index includes a specific time frame, i.e., the validity of the environmental/ discharge permit

WASTEWATER IN NATURAL ENVIRONMENT – WINE 2019/20

Circularity Index (IC) developed to endorse the transition to the circular economy: Tool to measure the circularity of a certain process or installation

- 1. Freshwater consumption
 - 2. Wastewater discharges:
 - a. Non-IED installations
 - b. IED installations
- 3. Water reuse

Κ

e

Y

_

F

а

С

t

0

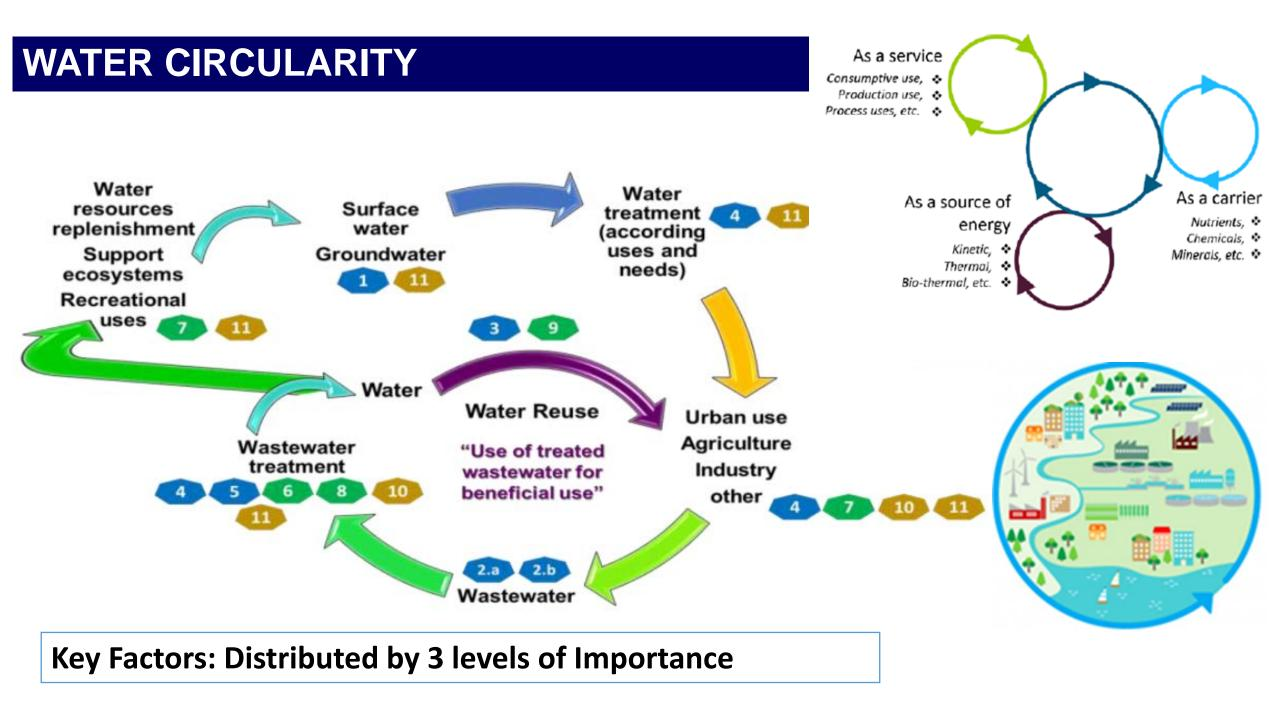
r

S

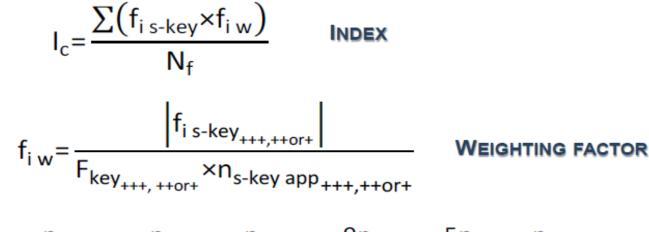
- 4. Best management practice and technologies
 - 5. Priority substances (PS), priority hazardous substances (PHS) and other pollutants (OP) and specific pollutants (SP)
- 6. Microplastics and/or compounds of emergent concern
 - 7. Biodiversity
 - 8. Recovery of nutrients
 - 9. Internal industrial symbiosis
 - 10. Sludge
- 11. Voluntary and incentive instruments







WASTEWATER IN NATURAL ENVIRONMENT – WINE 2019/20



$$N_{f} = \frac{n_{F_{key+++} \times 9} + n_{F_{key++} \times 5} + n_{F_{key+} \times 1}}{5 \times 9 + 4 \times 5 + 2 \times 1} = \frac{9n_{F_{key+++}} + 5n_{F_{key++}} + n_{F_{key++}}}{67}$$

NORMALIZATION FACTOR

- Ic <0</th>Negative Circularity: Negative inputs for the circular economy (negative impacts for water bodies)Ic = 0No inputs for circular economy
- 0 < Ic ≤ 0,85 Low Circularity: Low level of inputs for circular economy
- 0,85 < Ic ≤ 1,5 Medium Circularity: Medium level of inputs for circular economy
 - Ic > 1,5 High Circularity: High level of inputs for circular economy

Excel tool 1.0

icheiro	່ງ•⊂!•⊡ີ.∓ o Base Inserir	Esquema da Página	Fórmulas Dados	Rever	Ver Ai	uda Ad	ROBAT		ity_Index_IN			xcei	
icheirc	b base insent	Esquema da Pagina	Formulas Dados	Rever	Ver Aj	Jua Av	LINUBAT	Y Diga	-me o que	pretende	lazer		
			🐼 Régua	🗹 Barra	a de Fórmul	as (2	2 0				Di	
ormal	Pré-visualização de E	squema Vistas				7.	oom 10	10% Zoom pa	ra Nov	a Dispor	Fixar	00	cultar
Utiliai		le Página Personalizada:	🗹 Linhas de Grelh	a 🗹 Cabe	içalhos	2.5	Juni In	Seleção	lana	la Todas		- TM	
									Jane	ia iouas	Pairieis		
	Vistas de L	IVTO	1 51	Mostrar				Zoom					
57	* I ×	√ fr Medi	im level of inputs for	circular e	onomy								
							1000		K III I			2 1 2	
0	ompliance of ELY without Init to the	VPD[fial values] and with no known-	Nects on water status	2,00	1	0	0.00	0.00			- *		-
	omphance of ELX with Ind. to the Wi fates. Resize	10		7,00	1	1	0.07	0,49					
12	tomotion of water reaso with negati	ue impacts on final concentration of th	wattewaters dzcharged with	-6.00		0		0.00					
	egative impact on putlace water tomotion of water reuse with negati	ve impacts on final concentration of th	watewaters discharged and	-3,00		0	0,00						
	o impact on groundwater abstractio	n pative impacts on final concentration o	de la constante	3.00	0	0	0,00	0.00					
P1	tomotion of water reuse with positiv	e impacts on final concentration of th	wastewaters discharged	6,00	0	0	0.00	0.00					
4 11	est management practice & t te of lower level than RAT	echnologies		-9,00		0	0,00	0.00					
Ür	te di BAT			(00	1	Ť	0,01	0.01					
	Promotion of management solutions to reduce CC2 emissions Use of new technologies (go beyond BAT, with promotion of new developments) (es. Equipment.				1	-	0,04	0,0					
0	aintenance and process improvem	ret to reduce the microplastic release	to effluent]	4,50	1	0	0.00	0,00					
1.14	Fifth PHIS and no actions to foresteet	rifty hazardous substances (Ph the ceasing or phase out datcharges	entricitions and losses	4,00		0	0.00	0.00					
- V	In PS/OS/SP and no actions to to	esien the reduction of discharges, en en the reduction of discharges, emissi	scions and losses	-3,00	0	0	0.00	0,00					
U V	In FHG and actions to foresteen the	ceasing of phase-out discharges, em	tations and losses	6,00	0	0	0.00	0.00					
-			[KF +++		3 1		- 1 - J	-					
Pi	romotion of removal solutions to n	nds of emergent concern rduce microplastic concert in wasteva	er discharge	2,50	1	0	0,00	0,00					
PI	temotion of removal askations to re	iduce compounds of emergent conce	n content in wattewater	2,60		0	0,00	0,00					
P	comotion of water teuce with negati	ue impacts on biodiversity (vater quali pative impacts on biodiversity (vater q	and quantity index)	4,00	0	0	0,00	0,00					
P ₁	romotion of water reuse without ne- comption of water reuse with nositi-	pative impacts on biodiversity (water ig re impacts on biodiversity (water qualit	ality and quantity index)	8,00 2,65 3,60		0	0,00	0.00					
	Secovery of matrients				1		- 1 C						
- M	Rhout removal of outness's with use encoval of subtents to prevent neos	De regaine effects on water bodies (o dive effects on water bodies without ho	restly loked with the The restricted science	-5,00		9	0,00	0,00					
	all recovery of numerics for further is	zes (without influence on water bodie	1	0,50 1,50	1	1	0.04	0.06					
9 10	renoval of notivents to prevent nega Arread industrial symbiosis	toe effects on eaker bodies with forth	nutrient uses (ex. Struvite	3,00	1	.0	0.00	0.00					
V	shout promotion of integrated appr	oach for competitive advantages.		-5,00	1	1	6,93	-0,67					
	nd energy between industries (ex. Wa	r competitive advantages through the prevater with metals reused in a metal	[endoal		1	0	0,00	0,00					
10			205 **		2 8								
M	Snimitation of sludge production, bi	o thermal energy production from ana	tobic digestion and tause of	-4,00		0							
1.0	eated studge from aerobic digestice	with impacts on final concentration of	the wastewaters discharged	100		-	0,00	0,00					
	eated shadge from aerobic digestion	o thermal energy production from ana without impacts on final concentratio	of the wastewaters discharged	100	1	1	0.50	0.50					
- 11 17	olustary and incentive instru	nents Rents, economic instruments, certific		-1,00				5					
40	ukowantal management systems			1.1	0	0	0,00	0,00					
A	doption of regulatory instruments, a anagement systems as measures t	conomic instruments, certification and recards the sizeday economy	labeling rules, environmental	(00	0	0	0.00	0.00					
-	and a second sec		TKF +			2							
						20.	a., 2h., l	0,67					
							lo.	1,01					
								Negative circularity N	anative income los	the cleaned at acco		-	www.he
						100 million (18		No inputs for circular	economy .				
						0-lost 0,05-clos	115	Low level of inputs for Medium level of input	sincular economy	070			
						0,05-000	80	High level of neutrino	a manufact environment				

KEY-FACTORS

Key Factor	Key and sub-key factors	Key factor value (F _{key})	Sub-Key factor value (f _{i s-key})
1	Freshwater consumption	9	
	Measures to reduce consumption without linking the impacts on the quality of wastewaters and contributing directly to its degradation		-9,00
	Measures to reduce consumption without linking impacts on the quality of wastewaters (with non-significant variation on wastewater quality, e.g., reduction on groundwater abstraction with low impacts on wastewaters)		1,00
	Measures to reduce consumption with measures to reduce possible effects of effluents concentration		4,00
	Reducing abstraction directly from water body (ex. Rainwater collection and reuse) promoting		4.00
2.b	Wastewater discharges IED installations	9	
	Compliance of BREF-EAV without link to the WFD		-9,00
	Situations where BREF-EAV can be equal to ELV, according check-list		2,00
	Compliance of ELV (ELV defined according WFD principles, where ELV needs to be lower than BREF-EAV, according check-list)		7,00
3	Water Reuse	9	
	Promotion of water reuse with negative impacts on final concentration of the wastewaters discharged with negative impact on surface water		-6,00
	Promotion of water reuse with negative impacts on final concentration of the wastewaters discharged and no impact on groundwater abstraction		-3,00
	Promotion of water reuse without negative impacts on final concentration of the wastewaters discharged		3,00
	Promotion of water reuse with positive impacts on final concentration of the wastewaters discharged		6,00
4	Best management practice & Technologies	9	

Positive & Negative Impacts

KEY-FACTORS

Key Factor	Key and sub-key factors	Key factor value (F _{key})	Sub-Key factor value (f _{i s-key})
6	Microplastics and/or Compounds of emergent concern	5	
	Promotion of removal solutions to reduce microplastic content in wastewater discharge		2,50
	Promotion of removal solutions to reduce compounds of emergent concern content in wastewater discharge		2,50
7	Biodiversity	5	
	Promotion of water reuse with negative impacts on biodiversity (water quality and quantity index)		-5,00
	Promotion of water reuse without negative impacts on biodiversity (water quality and quantity index)		2,00
	Promotion of water reuse with positive impacts on biodiversity (water quality and quantity index)		3,00
8	Recovery of nutrients	5	
	Without removal of nutrients with visible negative effects on water bodies (directly linked with the installation)		-5,00
	Removal of nutrients to prevent negative effects on water bodies without further nutrient uses		0,50
	Just recovery of nutrients for further uses (without influence on water bodies)		1,50
	Removal of nutrients to prevent negative effects on water bodies with further nutrient uses (ex. Struvite recovery)		3,00

10	Sludge	1	
	Minimization of sludge production, bio-thermal energy production from anaerobic digestion and reuse of treated sludge from aerobic digestion with impacts on final concentration of the wastewaters discharged		-1,00
	Minimization of sludge production, bio-thermal energy production from anaerobic digestion and reuse of treated sludge from aerobic digestion without impacts on final concentration of the wastewaters discharged		1,00
11	Voluntary and incentive instruments	1	



Positive & Negative Impacts

Case study	IED Installation	NON IED Installation	Description of WWTP	lc
A 1	х		Pulp mill before permit review	-1,24
A 2	x		Pulp mill after permit review	1,19
A 3		Х	Urban WWTP	1,91
B 1	X		Pulp and paper industry	0,35
B 2	x		Biorefinery	2,13
B 3	X		Oil refinery	-1,01
C 1		х	Urban WWTP with industrial connections	3,48
C 2	X		Company cleaning and shredders plastic barrels	1,46
D 1	X		Pulp and paper industry and urban wastewater	1,39
D 2	x		Fertilizer production plant	1,00
D 3	X		Large smelter	2,94
E 1	X		Pulp and paper industry	0,52
E 2	X		Brewery	1,09

WATER CIRCULARITY INDEX AND UWWTP



- The Index allows to measure some important interlinks such as:
 - Compliance of ELV defined according WFD principles or just simple flat values defined on current legislation
 - Removal of nutrients to prevent negative effects on water bodies and/or further nutrient uses (with/without influence on water bodies)
 - Promotion of water reuse and its relationship with impacts on concentration of discharge TWW and biodiversity
 - Removal of PS/PHS, microplastics and compounds of emergent concern (CoC)

Considering the effects of non removal of microplastics and CoC

Case study	IED Installation	NON IED Installation	Description of WWTP	lc1	lc ²
A 3		Х	Urban WWTP	1,91	1,69
C 1		Х	Urban WWTP with industrial connections	3,48	2,68
D 1	Х		Pulp and paper industry and urban wastewater	1,39	1,08

Without considering effects of non removal of microplastics and CoC

HIGH CIRCULARITY VS NEGATIVE CIRCULARITY

- ELV compliance according WFD criteria
- Use of new technologies
- Consideration of PHS and measures to cease, phase-out emmissions, discharges and losses
- Promotion of Water reuse with positive impacts on biodiversity
- Promotion of an integrated approach for competitive advantages
- Reduction of sludge production with no impact on final effluent concentration
- Adoption of voluntary and incentive instruments

- Measures to reduce water consumption with a negative impact on wastewater quality and which directly contribute to the degradation of the receiving environment
- Compliance of EAV-BAT (IED instalations) with no link to WFD
- Promotion of water reuse with negative impacts on final concentration with negative impacts on surface water
- Without removal of nutrients and with consequent visible negative effects on the water bodies
- Without adoption of voluntary and incentive instruments

WINE: CURRENT FOCUS



Critical activities/facilities with high pressure over water bodies





Regional/local activities with significant impact in terms of water use (e.g., high water consumption, high discharge loads, seasonal activities, etc.)



Food production activities that uses or intended to use treated wastewaters and/or biosolids or sludge

MAIN GOAL & TEAM

This project intends to improve the Water Circularity Index and its application to identify and link best practices in terms of:

- Water use within process or activity and reuse (use of treated wastewaters as an alternative water source)
- Water quality management
- Sludge management
- Water resources uses
- Energy balance





REGIONAL OR LOCAL ACTIVITIES

Local and or seasonal activities with significant impact in terms of water use but important for local communities' economy

SUGARCANE PRODUCTION: WASTES AND BY-PRODUCTS

The sugarcane (Saccharum officinarum) is one of the most important crops in the History of Madeira Island.

The production of sugarcane in Madeira Island dates back to the 15th century, having contributed inexorably to the economic, social and cultural development of the Region through trade and sugar exports. Currently, sugarcane is mainly used in the production of cane honey and sugarcane rum (agricultural rum).

- Problems: Bagasse & Vinasse
 - Bagasse may be used as substrate for mushroom production, for pellets or for cosmetic industry
 - Vinasse requires specific treatment (high pH and organic load) prior discharge into water bodies or to be used as a fertilizer for banana crop production

Circularity water index: Allows to find the solutions that promotes a higher transition to a circular model and to identify better synergies. Also helps industry understanding the importance of environmental compliance for the "sustainability" of their products



WATER REUSE: CROPS IRRIGATION



Options to use freshwater/reclaimed water depends on the location of farmers and type of crops and the quality of water from the diverse sources...

Are used appropriate efficient water use measures (type of crops, location and growing cycle)?

Are being used condensate/rain water from greenhouses roofs?

Is the water used by farmers affecting other uses?

•••

FINAL REMARKS

The index allows the impact of integrated approaches to water use to be assessed. It confirms the promotion of water circularity depending on the management options chosen

Application to IED and non-IED installations and water reuse solutions enables the cumulative impact of efficient water use to be assessed both in terms of quantity and quality

The index can/should be refined to include energy aspects and further integrate impacts on CO₂ emissions

The definition of factors applicable at the final product level could support the adoption of best practices in water use with relevance to regional and/or seasonal products

An indicator that promotes integrated compliance with environmental legislation

Reports available on: <u>https://www.impel.eu/en/projects/wastewater-in-natural-environment-wi-ne</u>

CAN THIS INDEX BECAME A LABEL?



Drinks Map of Madeira



















European Union Network for the Implementation and Enforcement of Environmental Law

